# DETERMINATION OF MATERIAL ELASTICITY BY ULTRASONIC WAVES

## Christoph Kohlhauser, Christian Hellmich, Josef Eberhardsteiner

Vienna University of Technology, Vienna, Austria Institute for Mechanics of Materials and Structures





o do

0000

 $\ell_{RVE}$ 

 $\mathscr{L} = \lambda$ 

#### **OVERVIEW AND LITERATURE**

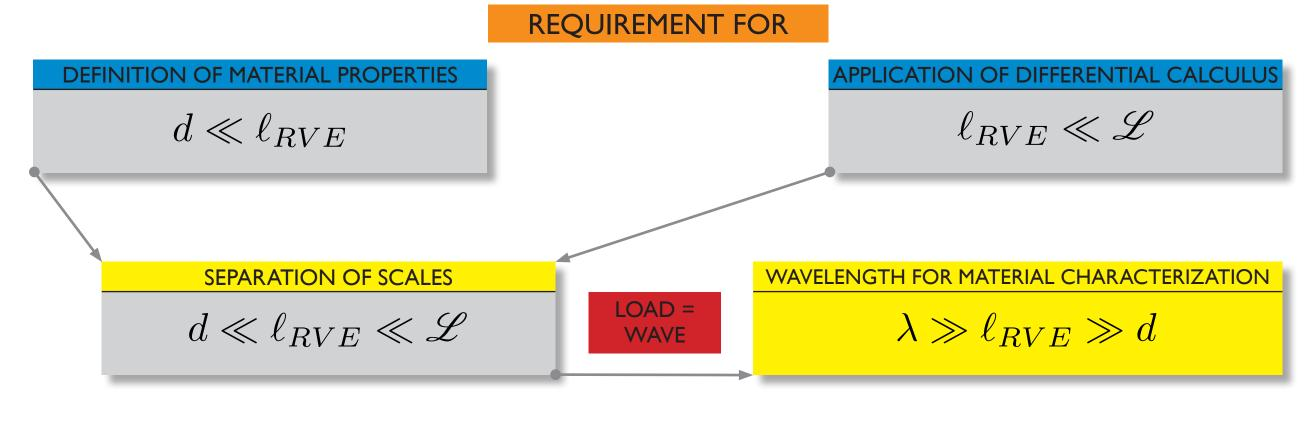
Quasi-static mechanical testing is the most common experimental technique to determine elastic stiffness of materials. Problems arise in case of anisotropic materials, with small specimens and with porous materials, where the determination of material stiffness can be strongly biased by inelastic deformations occurring in the material samples.

In order to determine all elastic stiffness tensor components, several specimens need to be manufactured, and even then the measurement of Poission's ratios is a highly delicate task. Ultrasonic wave propagation allows for the direct measurement of all elastic tensor components on one specimen by applying only negligibly small stresses to the material.

- [1] Zaoui, A.: Continuum micromechanics: Survey. Journal of Engineering Mechanics, 128(8), 808-816, 2002.
  [2] Helbig, K.: Foundations of Anisotropy for Exploration Seismics. Handbook of Geophysical Exploration, 22, Pergamon, Elsevier Science Ltd., Oxford, United Kingdom, 1994.
- [3] Carcione, J.M.: Wave fields in real media: wave propagation in anisotropic, anelastic and porous media.
   Handbook of Geophysical Exploration, 31, Pergamon, Elsevier Science Ltd., Oxford, United Kingdom, 2001.
   [4] Kolsky, H.: Stress Waves in Solids. Oxford University Press, London, United Kingdom, 1953.

#### HOW TO DEFINE A MATERIAL?

In continuum (micro)mechanics [I], elastic properties are related to a material volume (also called representative volume element RVE), which must be considerably larger than the inhomogeneities inside this material volume, and it must be subjected to homogeneous stress and strain states. Hence, the characteristic length of the RVE needs to be much smaller than the scale of the characteristic loading of the medium, i.e. the wavelength.



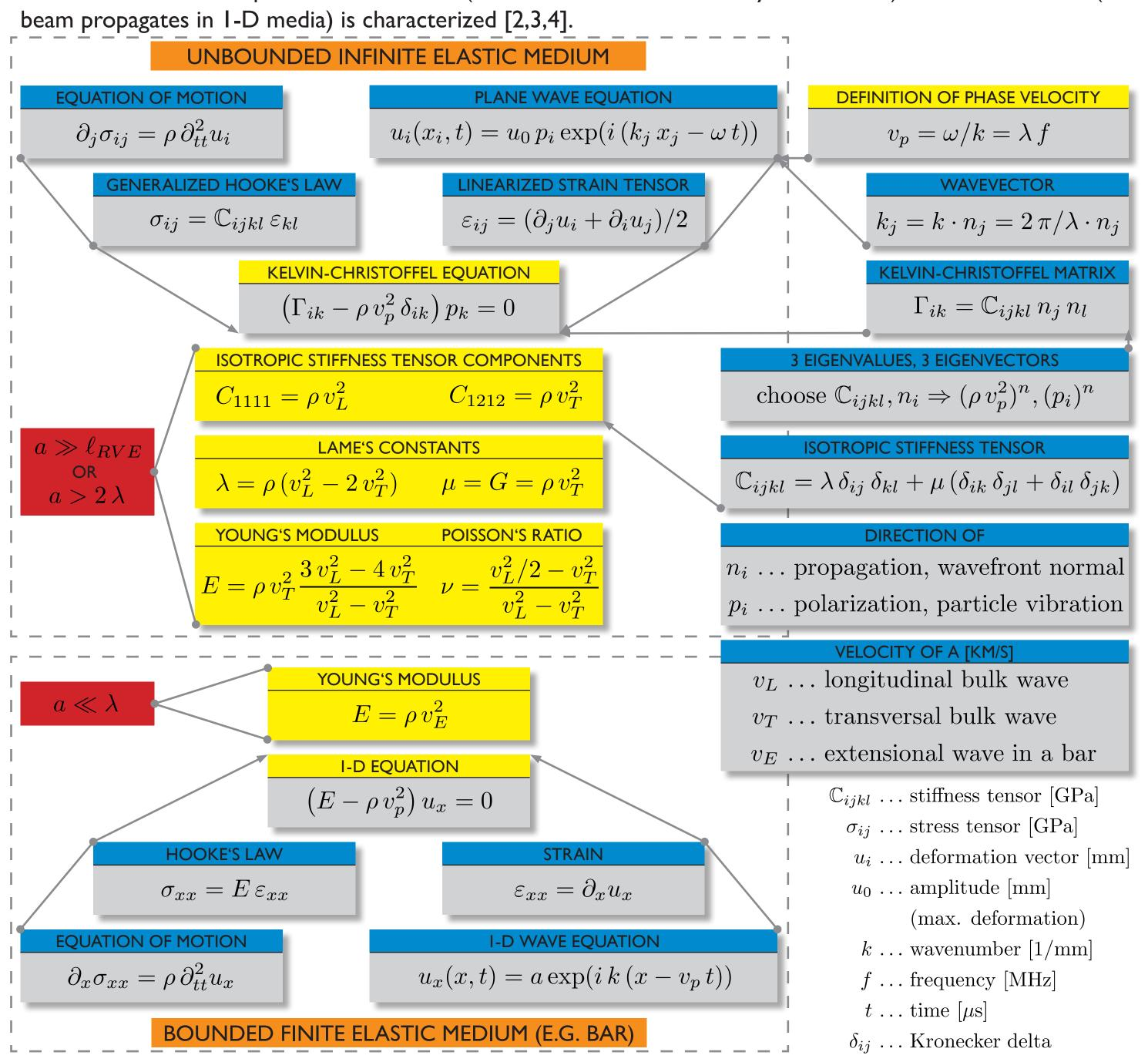
 $d \dots$  inhomogeneity [mm]  $\ell_{RVE} \dots$  characteristic length of RVE [mm]

 $\mathscr{L}$  ... characteristic length of structure or load [mm]

 $\lambda \dots$  wavelength [mm]

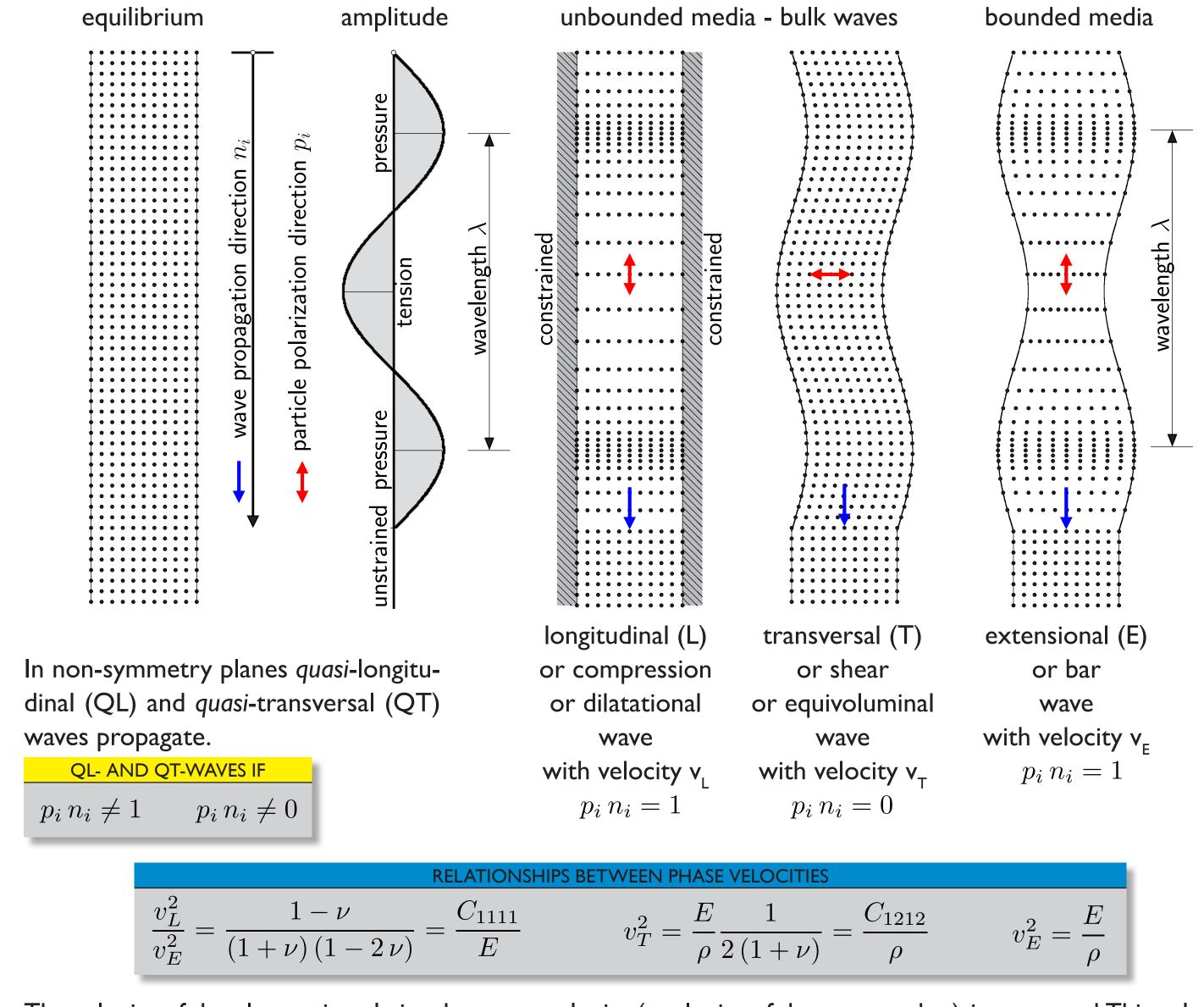
## HOW ARE WAVES AND STIFFNESS RELATED?

The ratio of wavelength to the characteristic length a [mm] of the sample surface where the transducer is applied determines whether a quasi-infinite medium (i.e. ultrasonic beam is laterally constrained) or a finite medium (i.e. beam propagates in I-D media) is characterized [2.3.4].



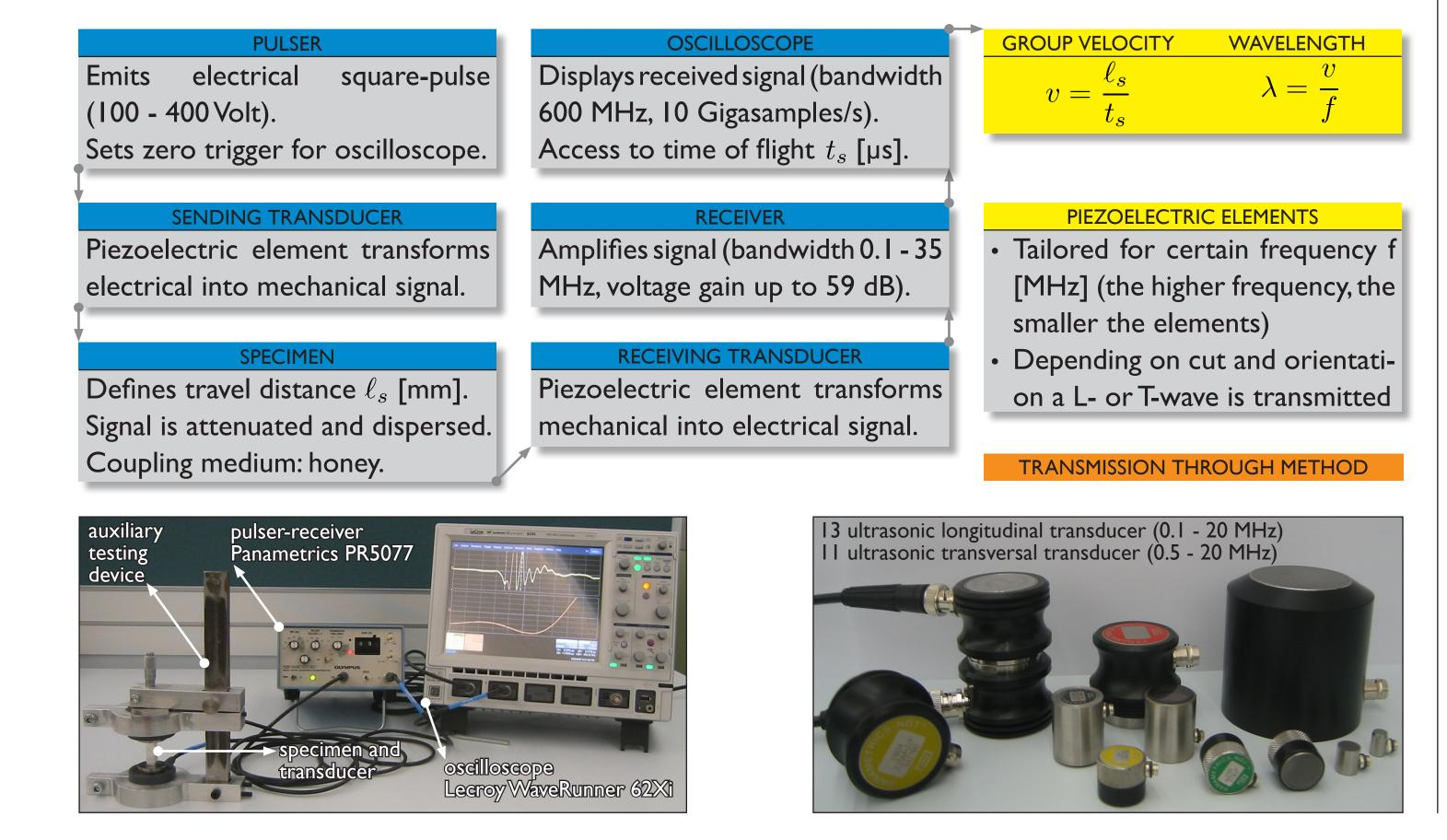
#### **HOW DO WAVES PROPAGATE?**

Ultrasonic waves propagate in any solid and are the result of the transfer of a disturbance from one particle (i.e. material volume) to its neighbors. The corresponding strain rate related to zthese material volumes is sufficiently low as to be considered as quasi-static and the resulting stresses are small enough such that linear elasticity is valid.



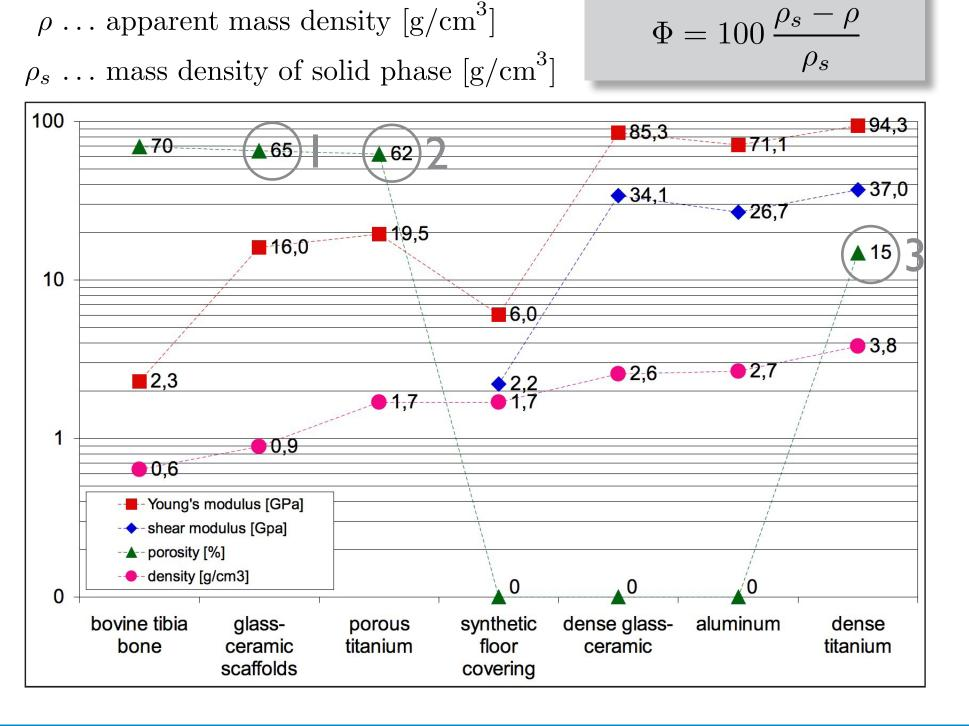
The velocity of the ultrasonic puls, i.e. the group velocity (=velocity of the wave packet), is measured. This velocity is only equal to the phase velocity in isotropic materials and in symmetry planes of anisotropic materials.


## HOW ARE ULTRASONIC WAVES GENERATED?



## RESULTS

7 materials with different microstructures und porosities (pore sizes range from 20 to 500 µm) were tested. Depending on the geometry of the specimen, bulk wave or extensional wave propagation occured. In the case of bulk wave propagation, pulses with equal wavelength, i.e. different frequencies for longitudinal and transversal waves, were combined.





Technology and Applied Materials Research.